# <image><image>

# **NEW STUDENT ORIENTATION**

# **Advising Center**

Make an advising appointment on the Advising website:

# olympic.edu/advising

OC Bremerton : 360-475-7530 OC Poulsbo : 360-394-2725 OC Shelton : 360-432-5412 Email: advisingcenter@olympic.edu

Get Connected to
Advising



# **Important Dates & Deadlines**

#### QUARTERLY ACADEMIC CALENDAR

Important! Dates are subject to change. Check our website for latest dates by searching for "Important Dates & Deadlines"

#### SUMMER TERM 2023 (2235)

May 15		Registration begins for continuing and former students for summer/fall
May 26		Registration begins for new students
Jun 30		Tuition payment deadline
Jul 3		Summer classes begin
Jul 4		Independence Day (No classes)
Jul 6		Deadline to register for class w/o instructor permission
julo		except for Open Ended Enrollment (OEE) classes
ul I I		Last day for 100% refund for withdrawal from classes
Jul 13		Last day to:
jurio		Register for class with instructor permission
		Officially drop a class with no grade reported
		The second se
1.1.22	1.00	File for Pass/No Credit or Audit options
Jul 22		Last day to request 50% refund for withdrawal from classes
Jul 28		Last day to apply for summer term graduation (degrees
		and certificates)
Jul 31		Last day to officially drop a class and receive a "W" grade
Aug 16		Last day to change a variable-credit class
Aug 16		Last day to add/drop an Open Ended Enrollment (OEE) classes
Aug 17		Last day of summer term
		(Final exams are usually last class meeting)
Aug 22		Grades submission deadline for faculty: 9pm
Aug 24		Grades available
0		ND AN AND AN AND AND AND AND AND AND AND

#### FALL TERM 2023 (2237)

Sep 15	Tuition payment deadline
Sep 18	Fall classes begin
Sep 20	Deadline to register for class w/o instructor permission
	except for Open Ended Enrollment (OEE) classes
Sep 22	Last day for 100% refund for withdrawal from classes
Sep 29	Last day to:
	Register for class with instructor permission
	Officially drop a class with no grade reported
	File for Pass/No Credit or Audit
Oct 7	Last day to request 50% refund for withdrawal from
	classes
Oct 9	Annual Community Luncheon (student and faculty
	holiday)
Oct 13	Last day to apply for fall term graduation
Nov 6	Last day to officially drop a class and receive a "W" grade
Nov 6	Registration begins for continuing and former students
	for winter term
Nov 10	Veterans Day Holiday
Nov 13	Last day to add/drop an Open Ended Enrollment (OEE)
	classes
Nov 20	New student winter term registration begins
Nov 22	Non-Student day. No day or evening classes
Nov 23-24	Thanksgiving Holiday
Nov 27	Last day to change a variable-credit class
Dec 5-8	Finals and/or instruction
Dec 8	Fall term ends
Dec 12	Grade submission deadline for faculty: 9pm
Dec 14	Grades available

#### WINTER TERM 2024 (2241)

Nov 6	Registration begins for continuing and former students
	for winter term
Nov 20	Registration begins for new students
Dec 29	Tuition payment deadline
Jan 2	Winter classes begin
Jan 4	Deadline to register for class w/o instructor permission except for Open Ended Enrollment (OEE) classes
an 8	Last day for 100% refund for withdrawal from classes
Jan 15	Dr. Martin Luther King, Jr. Day Holiday
Jan 16	Last day to:
	Register for class with instructor permission
	Officially drop a class with no grade reported
	File for Pass/No Credit or Audit options
lan 21	Last day to request 50% refund for withdrawal
20	from classes
an 26	Last day to apply for winter term graduation (degrees
	and certificates)
Feb 12	Registration begins for continuing and former students
	for spring term
Feb 15	Last day to officially drop a class and receive a "W"
	grade
Feb 19	President's Day Holiday
Feb 26	New student spring term registration begins
Feb 27	Last day to add/drop an Open Ended Enrollment (OEE)
	class
Mar 7	Last day to change a variable-credit class
Mar 12-15	Final exams and/or instruction
Mar 15	Winter term ends
Mar 19	Grade submission deadline for faculty: 9pm
Mar 21	Grades available

#### SPRING TERM 2024 (2243)

Feb 12	Registration begins for continuing and former students for spring term
Feb 26	Registration begins for new students
Mar 29	Tuition payment deadline
Apr I	Spring classes begin
Apr 3	Deadline to register for class w/o instructor permission
- Protocol	except for Open Ended Enrollment (OEE) classes
Apr 5	Last day for 100% refund for withdrawal from classes
Apr 12	Last day to:
	Register for class with instructor permission
•	Officially drop a class with no grade reported
	File for Pass/No Credit or Audit options
Apr 20	Last day to request 50% refund for withdrawal from classes
Apr 26	Last day to apply for spring term graduation (degrees and certificates)
May 13	Last day to officially drop a class and receive a "W" grade
May 13	Registration begins for continuing and former students for summer/fall
May 17	Non-Student day. No day or evening classes
May 24	Last day to add/drop an Open Ended Enrollment (OEE) class
May 24	Registration begins for new students for summer/fall
May 27	Memorial Day Holiday
Jun 5	Last day to change a variable-credit class
jun 11-14	Final exams and/or instruction
Jun 14	Spring term ends
Jun 16	OC Commencement (tentative)
Jun 18	Grade submission deadline for faculty: 9pm
Jun 19	Juneteenth holiday
Jun 20	Grades available
	100 102 102 28

# **Check List**

#### Activate your ctcLink student account and OC student email

- ⇒ Your student accounts give you access to email, campus computer login, Canvas, and Wi-Fi.
- $\Rightarrow$  See page 5

#### Log into Canvas and explore

 $\Rightarrow$  See page 5

#### Determine your math and English placement

 $\Rightarrow$  See page 7

#### □ Make an advising appointment with a Student Success Coach

- $\Rightarrow$  Student Success Coaches are here to help you make your education a success!
- ⇒ Meet with a coach to **choose your first quarter classes, make an academic plan**, and get connected to resources.
- ⇒ Fill out the Advising Appointment Request Form on the Advising website: <u>olympic.edu/advising</u> or call the Advising Center at 360-475-7530.

#### Determine your funding and/or financial aid

 $\Rightarrow$  See pages 10-11

#### Get your student ID and parking pass

Your ID card and parking pass are included with your student tuition and fees. You can get them in the Safety & Security Office in Bldg 4, Rm 101, or in the Student Services Office at OCP and OCS.

- $\Rightarrow$  To get your ID, bring proof of class registration and a valid photo ID.
- ⇒ To get your parking pass, visit <u>https://www.permitsales.net/olympic</u>

#### □ Make an appointment with Student Disabilities Services (if needed)

Student Disability Services coordinates disability-related accommodations for students with permanent or temporary disabilities.

⇒ For help, visit <u>olympic.edu/student-disability-services</u>, visit Bldg 4, Rm 205, call 360-475-7540, or email <u>disabilityservices@olympic.edu</u>

#### Check your student email account often!

- $\Rightarrow$  Don't miss important announcements and deadlines!
- $\Rightarrow$  OC faculty and staff communicate via email.
- $\Rightarrow$  See page 5 for how to activate your account.



# What's Your Goal?

#### Associate in Technical Arts (ATA) and Certificates

Professional / Technical degrees and certificates designed to prepare you for the workforce:

Accounting Technology Administrative Office Support Bookkeeping **Business Management Chemical Dependency Professional Construction Trades** Cosmetology Culinary Arts Institute **Digital Photography Documentary Filmmaking** Early Childhood Education **Engineering Technology Fashion Marketing Human Services** Leadership and Human Relations Manufacturing Technology Medical Billing and Coding **Medical Receptionist Nursing Assistant** Nursing (RN) Payroll Clerk **Precision Machining** Substance Use Disorder Professional **Technical Design** Unmanned Aerial Vehicle Photography Welding Technology

#### Associate in Applied Science (AAS) Associate in Applied Science-Transfer (AAS-T)

Professional degrees that transfer to a limited number of institutions with which OC has articulation agreements:

Aviation Technology Early Childhood Education Filmmaking Homeland Security/Emergency Management Information Technology Leadership and Occupational Studies Medical Assisting Organizational Leadership & Resource Management Physical Therapist Assistant

#### **Transfer Preparation Degrees:**

Associate in Arts (AA - DTA) Associate of Science (AS - T), Associate in Business (AB - DTA) Associate in Pre-Nursing (APN-DTA)

Degrees that prepare you to transfer to a 4-year college or university. Areas of transfer include, but are not limited to:

American Ethnic & Gender Studies Anthropology Art Astronomy Atmospheric Science/Meteorology Biology Biotechnology **Business and Economics** Chemistry **Communication Studies Computer Science** Early Childhood Education Education Engineering English **Environmental Studies Exercise Science** Fashion Geography Geology History Human Services Marine Science **Mathematics** Music **Physical Education Physics Political Science** • Pre-Dental • • • • • **Pre-Health Science** Pre-Law Pre-Medical Pre-Nursing – DTA Pre-Pharmacy **Pre-Physical Therapy Pre-Veterinary** Psychology

Social Work Sociology World Languages Undecided

#### **Bachelor of Applied Science (BAS)**

Filmmaking Computer Information Systems Organizational Leadership & Technical Management (OLTM)

#### Bachelor of Science in Nursing (BSN)

Nursing: RN to BSN Nursing: Veteran / LPN to BSN

# Pre-requisites for many selective programs at other colleges, including:

Dental Hygiene Diagnostic Medical Sonography/ Radiology Respiratory Therapy Veterinary Technology

#### <u>Is transferring to a</u> university your goal?

The freshman and sophomore years of most bachelor's degrees focus on general education requirements, also called "Lower Division Coursework." In our transfer preparation degrees, you will get:

- same type of coursework as first two years at a university
- a lower tuition rate
- typically smaller class sizes
- if accepted to the university, usually admitted with Junior level standing

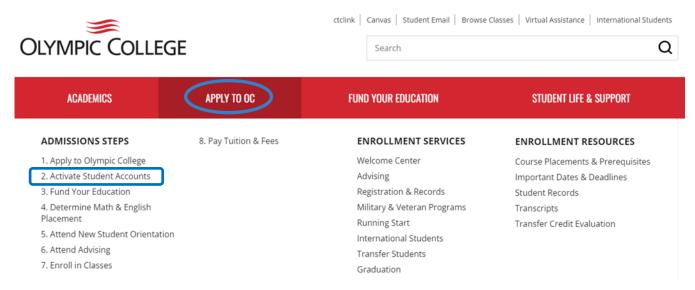
# How to Activate Your Student Accounts

You will have three main student accounts that help you with different aspects of your academic career:

- > ctcLink Student Homepage: register for classes, pay your bill, see important admission to do items
- > Student Email: check this often for important messages from OC and your instructors
- Canvas Account: Read your syllabus, contact instructors, submit homework, and attend online classes

#### To activate your accounts:

- 1. Start at the Olympic College Homepage: olympic.edu
- 2. Click "Apply to OC," then click "2. Activate Student Accounts"



# **ACCOUNT ACTIVATION INSTRUCTION PAGES**

Click the tiles for instruction on how to activate your accounts.

- 3. Follow the instruction links on the page to activate your
  - ctcLink Student Homepage
  - Student Email
  - Canvas Account



#### Note:

- > Your email address is typically FirstNameLastName@student.olympic.edu.
- Make sure to write down your email and password. Follow the "Recover Account" instructions on the same page if you lose your password.
- You'll use your student email address and password to login to your student email, Canvas, and campus WiFi

# **Choosing Classes**

#### **Associate Degrees Are 90+ College Level Credits**

- College level classes are those **numbered 100 or above**.
- OC is on the quarter system, with four quarters per year: Summer, Fall, Winter, Spring.
- If your goal is to graduate in two years, you will need to take a minimum of 15 credits each quarter (not including summer).



Quarterly Enrollment Status					
Full Time	12+ Credits				
3/4 Time	9-11 Credits				
1/2 Time	6-8 Credits				
Less than 1/2 Time	1-5 Credits				

# •• FACT: You do *not* have to enroll full-time to take classes or receive financial aid!

Financial aid is prorated to the your enrollment status.

#### HOW MANY CLASSES SHOULD I TAKE?

"Credit" = the number of hours you will meet in class each week (ex: 5-credit course meets 5 hours per week)

Each credit hour in class expects an *additional <u>minimum</u>* of 2 hours of homework/study time.

**1 credit** = 1 hour in class + 2 hours homework = 3 hours/week commitment

5 credits = 5 hours in class + 10 hours homework = 15 hours/week commitment

10 credits = 10 hours in class + 20 hours homework = 30 hours/week commitment

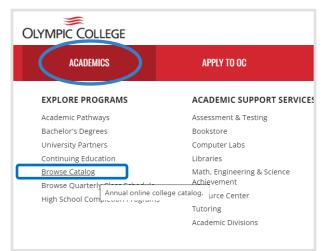
**15 credits** = 15 hours in class + 30 hours homework = 45 hours/week commitment = full time job!

Consider your work and life commitments. How many credits can you realistically complete?

# **Choosing Classes**

#### **HOW TO CHOOSE CLASSES**

- First, determine your English and math placement. You have 3 options:
  - 1. Take the ACCUPLACER
    - By appointment only, virtual or in-person
    - Register (and access study guides and practices tests) at olympic.edu. Search for "placement" or go to: olympic.edu/student-life-support/enrollment-services/assessment-testing-services/placement
    - Call 360-475-7238 or email AccuplacerQuestions@olympic.edu
  - 2. Submit high school transcripts, Smarter Balance Assessment (SBA), SAT/ACT scores, and/or AP scores
    - On the OC website at olympic.edu/student-life-support/enrollment-services/advising/prerequisites
  - 3. Submit unofficial college transcripts
    - On the OC website at olympic.edu/student-life-support/enrollment-services/advising/prerequisites
- Look at the requirements for your degree in the College Catalog on the OC website:
- Meet with your Student Success Coach to discuss options for courses that align with your educational goals.
  - Call the Advising Center at 360-475-7530,
  - Stop by our office in Bldg 4, Rm. 203, or
  - Fill out the Advising Appointment Request Form on the Advising website: <u>olympic.edu/advising</u>



#### **INSTRUCTION MODES**

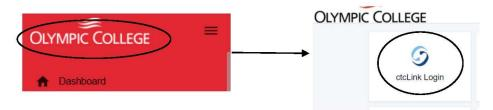
In-Person/Web Enhanced: Classes meets on campus for regularly scheduled times and often use an online platform like Canvas to submit assignments.

- Hybrid: Classes are a combination in-person and online. Read the course descriptions carefully to see what "hybrid" means for that course. Examples:
  - a 5-credit course that meets 3 hours on campus and 2 hours online each week
  - a 2-credit course that only meets in person 4 times a quarter
- Online Synchronous: Class does NOT meet on campus. Class meets online via Zoom at regularly scheduled times.
- Online Asynchronous: Class does NOT meet on campus and does NOT meet via Zoom. Rather, you take the course on your own schedule. HOWEVER, like other courses, asynchronous courses generally have weekly assignments, deadlines, discussion boards, quizzes and exams (all online).
- Hi-flex: Some instructors have multiple versions of their class (online, hybrid, and/or on campus classes) listed for the same time slot. This allows students to pivot to taking the class online or in-person as best fits their needs.

# How to Register for Classes

#### **Registering for Classes With "Browse Classes" Portal**

- 1. Go to olympic.edu and click on "Browse Classes" at the top
- 2. You will now need to sign into your student portal. Click on the white Olympic College logo in the red menu. This will allow you to sign into ctcLink and provide you with other helpful links.



3. You are now logged in and you should see the red menu populated with your student Information. You can view the class schedule in Class Information > Class Search.

*	Dashboard		Select all the required (*) search	ch cr	iteria.							
-	Schedule		Term:* FALL 2021	~	Acad Career: Undergraduate	×	1	Subject	~	Catalog #	Keyword	Class Number
			More Filters 2									
82	Class Information	^		-		-	-					
	Class Search	~	Search		Reset Filters							
	Browse Classes		Show Open Classes On	ly								
	Course Catalog											

- 4. Choose the class you are looking for in the "Subject" drop down menu. If you know the class number (i.e. ENGL& 101) you can put the number (101) in the "Catalog #" box. To see only open classes, click on "Show Open Classes Only".
- 5. You will get all the open sections of the class you selected. Once you found one that works for you, click on the section and it will expand to show you more class information and enrollment buttons. This is where you can add classes to your cart and/or enroll.

SECTION	DAYS	START	END	ROOM	DATES	INSTRUCTOR	UNITS	STATUS	INSTRUCTION MOD	E SESSION	
12-LEC (15324)	We	1:00 pm	3:15 pm	Shelton Bldg S	2, 09/20 - 12/1	) Carmen Hoover	5	0 10/20	Web Enhanced	1	
NFORMATION						DETAILS					
Class Number.	15324					Instructor:	Carm	en Hoover			
Career:	Underg	graduate				Dates:	09/20	/2021 - 12/10/2021			
Session:	Regula	ar Academic S	iession			Meets:	We 1	:00pm - 3:15pm			
Jnits:	5 units					Instruction Mode:	Web	Enhanced			
Grading:	Gradeo	b				Room:	Shelt	on Bldg S2, Room 12	1		
Description:	A colle	ge-level introd	duction to eff	fective written com	position for	Location:	Shelt	on			
	acader	mic, vocationa	al, and occup	oational students,	with	Components:	Lectu	ire Required			
		sis on exposit							ſ	See Location	
Enrollment Requirements:		and the second second second		e, or ENGL 091 wi					L	COC LOCATO	<u> </u>
		101 instructo		grades of 2.00 or	better or						
Class Attributes:	-	ost Textbooks									
EXTBOOKS						AVAILABILITY					
						Status:	Open				
				-		Seats Open:	10/20	)			
					Bookstore	Wait List Open:	20/20	)			

# **How to Register for Classes**

 You will get a dialog box allowing you to put in a permission number. You can bypass this and click "Save." You are now registered for classes or added classes to your cart.

Enrollment options	×
ENGL& 101: English Composition I  12 - 1532	24
Permission Number	
Cancel	Save

 If you need to enroll in your classes from your shopping cart you can go down to "Enrollment" in the red menu and click on "Shopping Cart." Select the classes you'd like to enroll in and click enroll.

Dashboard		FALL 2021	~						Schedule	vdd Cless 💌
Schedule	181	Q Search							Delete Validate	Erroll
Class Information	~	CLASS -	DESCRIPTION	DAYS	SIARI	END	INSTRUCTOR	UNITS	STATUS	<b>2</b> -
Enrollment Enrollment Dates Planner	^	ASTRO 101 01 LEC (16076)	Introduction to Astronomy	ARR	20	12	David Fong	5	0 2/35	
Shopping Carl Drop Classes	~	MATH& 141 C2-LEC (17175)	Precalculus I: Algebra	MoTuWeThFr	8:00 am	8:50 am	Ariene Wade	5	0 1/25	

8. Lastly, check your schedule. In the red menu, click "Schedule". You will get a calendar view. In the top right you can switch to list view for a better view.

	Schedule	Downlead (.ics) 🗸 🗮 🛅	) 🕈
A Deshboard	Sep 26 - Oct 02 - ( Txlay >	"Time Period." Schedule: Wook Class Schedule, Class Exams, *	0
Schedule	Class Schedule     Class Exams     Wait List Classes		

#### **Instructional videos**

Videos are available online to walk you step-by-step through the account activation and course enrollment processes. Go to our webpage and click on "**Apply to OC**" and then "**2. Activate Student Accounts**" and "**7. Enroll in classes**"

ACADEMICS	APPLY TO OC	FUND YOUR EDUCATION	STUDENT LIFE & SUPPORT			
ADMISSIONS STEPS	8. Pay Tuition & Fees	ENROLLMENT SERVICES	ENROLLMENT RESOURCES			
1. Apply to Olympic College		Welcome Center	Course Placements & Prerequisites			
2. Activate Student Accounts		Advising	Important Dates & Deadlines			
3. Fund Your Education		Registration & Records	Student Records			
4. Determine Math & English		Military & Veteran Programs	Transcripts			
Placement		Running Start	Transfer Credit Evaluation			
5. Attend New Student Orientation		International Students				
6. Attend Advising		Transfer Students				
7. Enroll in Classes		Graduation				

# **Paying for College**

#### **TUITION, FEES, AND BOOKS**

Tuition and fees are the costs for taking classes at your college.



**Tuition:** This amount can vary based on the number of credit hours you take and whether you're an in-state resident or out-of-state student.

**Below are resident rates for 2022-23**. Rates for 2023-24 will be available in the summer. *For more information, visit our website at olympic.edu/fund-your-education/tuition-fees* 

- 15 credits = \$1486.00
- 12 credits = \$1309.18 •••• Full-Time status = 12 or more credits
- 5 credits = \$595.65
- 1 credit = \$119.13

Fees: In addition to tuition there are set fees that pay for certain services for students.

- Student Service: \$2/credit (max \$20)
- Technology Fee: \$5/credit (max \$50)
- eLearning (online course fee): \$4/credit
- Security Enhancement Fee: \$20
- Individual class fees (cost varies by class)

**Books and Supplies:** You'll need books and other course materials, available at the OC Bookstore either on the Bremerton campus or online. You may be able to lower these costs by buying used textbooks or renting them. Free textbook lending is available for students in need through the Resource Center in Bldg 4, Rm. 207.

Some instructors use Open Educational Resources ("O.E.R.") that are low cost alternative to standard textbooks. OER courses are noted in the class schedule.

#### WHEN AND HOW TO PAY

Tuition is due by the last business day before the first day of the quarter (see pg 2). You will be dropped from classes if you do not meet the tuition deadline.

Before the deadline, you must:

- Pay in full, or
- Enroll in payment plan, or
- Be covered by a ctcLink 'hold' from your funding department (ie. Financial Aid, Military Veteran Benefits, or Workforce Development)
- Pay in the "Financial Account" tile in ctcLink Student Homepage, in person in Bldg 4 room 106, or by phone at 360-475-7181.
- Sign up for the **Tuition Payment Plan** to pay your tuition in installments.

For more information and instructions on how to pay tuition or set up a payment plan, visit the Cashier's website at: <u>olympic.edu/fund-your-education/cashiers-office</u>

# **Paying for College**

#### **FINANCIAL AID TYPES**

**FAFSA or WASFA**: one application to be considered for federal, state, and institutional grants, loans and workstudy jobs. Amount awarded is based on financial need.

- Find out more or register for a financial aid workshop at olympic.edu/financial-aid
- Submit the FAFSA or WASFA AND submit the required follow-up tasks listed in your ctcLink account
- Call 360-475-7650 or email financialaid@olympic.edu


#### Workforce Development:

- See if you qualify by completing this short survey: StartNextQuarter.org
- Call 360-475-7166 or email wfd@olympic.edu

#### Military Benefits:

- See Military and Veteran Programs at olympic.edu/military-and-veteran-programs
- Call 360-473-2821 or email MVP@olympic.edu

<u>Scholarships</u>: The Olympic College Foundation offers hundreds of scholarships each year based on financial need and/or academic merit. See <u>olympic.edu/fund-your-education/scholarships</u>



# Check your Financial Aid Status and Tasks in ctcLink often

After submitting a Financial Aid application, you must check your financial aid status in ctcLink and **submit all required follow-up tasks** as soon as possible to complete the process and receive your aid.





# **Courses & Technology to Help You be Successful**

#### Taking these courses your first quarter will set you up for success!

#### GEN-S 97: General Studies 97 - Orientation to Canvas (0 credits) - FREE!

This two-hour course teaches you how to use Canvas: find your syllabus and assignments; communicate with faculty or students; submit your assignments online; and identify the resources for online support.

#### **COLL 110: College Success (2 credits)**

Students develop an understanding of what it means to be a college student, how to identify, locate and utilize student support services, develop strategies to transition to college, understand the importance of diversity in the immediate learning environment, explore technology, tools and resources, and create an academic plan.

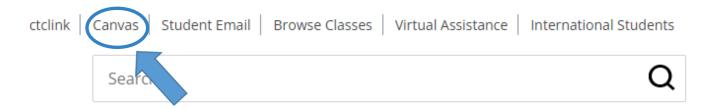
#### DIGL 101: Introduction to Online Learning with Canvas (2 credits)

This course prepares students for success in the online learning environment. Students will identify essential skills and develop problem-solving strategies unique to online learning.

#### **CANVAS & Student Online Support**

SOS@olympic.edu | 360-475-7770 | Bldg. 6, Rm. 20 (down the clocktower stairs)

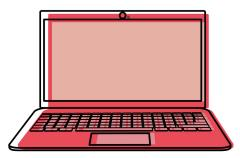
Our office can help you learn to use Canvas, **the college's primary online learning system**. You are encouraged to enroll in General-Studies 97 (GEN-S 097), a free course that will teach you everything you need to know to be successful using Canvas. All online courses and many in-person classes use Canvas for course assignments, discussion, grades, and communication. Access Canvas using your OC student email address. Find us by searching "Student Online Support" on the OC website.



#### **TECHNICAL SUPPORT**

Visit the Information Technology Help Desk website <u>olympic.edu/student-life-support/it-helpdesk</u> for help with:

- Laptop, hotspot, and calculator checkout FREE!
- Free WiFi on campus and in the OC parking lots (need your student email address to log in)
- Computer Labs
- Troubleshoot account access for ctcLink and email
- For urgent help: 360-475-7600 or <u>HelpDesk@olympic.edu</u>



### **Discover Your Resources**

Welcome Center	Bldg 4, Rm 105 / 360-475-7279 / Welcome@olympic.edu
Registration & Records	
Financial Aid	
Advising Center	Bldg 4, Rm 203 / 360-475-7530 / AdvisingCenter@olympic.edu
Assessment & Testing Services (Accuplacer):	Bldg 4, Rm 222 / 360-475-7238 / TestingCenter@olympic.edu
Student Disability Services:	Bldg 4, Rm 205 / 360-475-7540 / DisabilityServices@olympic.edu
Military and Veterans Programs:	Bldg 11, Rm 100 / 360-473-2821 / MVP@olympic.edu
Resource Center:	Bldg 4, Rm 207 / 360-475-6817 / ResourceCenter@olympic.edu
Workforce Development:	Bldg 4, Rm 204 / 360-475-7555 / WFD@olympic.edu
IT Help Desk	
OC Poulsbo Student Services:	
OC Shelton Student Services:	

#### **WELCOME CENTER & STUDENT SERVICES VIRTUAL OFFICE**

Get help with: Admissions • Registration • Financial Aid • Cashier

#### Monday - Friday 8 am - 4:30 pm

In-Person: in Bldg 4, Rm 105, or via Zoom or phone in the Student Services Virtual Office:

Go to <u>https://zoom.us/my/oc.studentservices</u> Or call (253) 215-8782 and enter Meeting ID: 693 824 6429



#### FREE SERVICES FOR STUDENTS!

Find them by searching on the OC website

The Resource Center Computer Labs Counseling Services Career Center Library Tutoring Writing Center MESA: Math, Engineering and Science Support Food Pantry Fitness Center Athletic Events Student Government Clubs and Organizations Security Escort And More!

# **Student Resources**

#### STUDENT DISABILITY SERVICES

#### DisabilityServices@olympic.edu | 360-475-7540 | Bldg. 4, Rm. 205

Student Disability Services partners with the Olympic College community to foster a college culture that recognizes disability as a valued aspect of diversity. We are dedicated to ensuring the inclusion and full participation of students with disabilities in all college programs, services, and activities.

We determine eligibility for students with disabilities and coordinate accommodations/adjustments, auxiliary aids, and support services. Any student who feels they may need an accommodation based on the impact of a permanent or temporary disability or for medically related pregnancy conditions may be eligible for services.

We are here to serve and support students with disabilities as they work toward their educational goals at Olympic College. To learn more about us and our services, visit our website at <u>www.olympic.edu/student-disability-services</u> or scan our QR code.

#### **RESOURCE CENTER**

#### ResourceCenter@olympic.edu | 360-475-6817 | Bldg. 4, Rm. 207

The Resource Center offers you information and referrals, supportive listening, classroom items like our huge book lending library, and when applicable, emergency funding to help support your needs. This program was created by students for students. We want to be your active support team! Stop in, call, or email and see if we can help; you don't have to struggle alone.

Let's have a conversation to see how we can help! Stop by in-person or virtually and visit our website for more information and a list of local resources: <u>www.olympic.edu/resource-center</u>

#### **COUNSELING SERVICES**

#### CounselingServices@olympic.edu | 360-475-7540 | Bldg. 4, Rm. 205

Counseling Services is dedicated to your wellbeing and supporting your college career at OC. We offer appointments remotely and in person in our office in Building 4, Room 205.

#### **Our Services**

• Personal Counseling • Career Counseling • High School Completion • Consultation Services

To **make an appointment**, email <u>CounselingServices@olympic.edu</u>, describe your concern briefly, and make sure to include your name and ID number.

Visit <u>olympic.edu/counseling-services</u> for more about our services and resources.

#### **Crisis Prevention Information**

- Call 911 if you are experiencing a life-threatening emergency
- Text HELP to 741 741 for the 24/7 Crisis Text Line
- Call 988 for the 24/7 National Suicide Prevention Lifeline
- Call 800-500-5513 for the 24/7 Domestic Violence Protection Hotline





# **Student Resources**

#### **ADVISING CENTER**

AdvisingCenter@olympic.edu | 360-475-7530 | Bldg. 4, Rm. 203

In the Advising Center, Student Success Coaches help you explore and achieve your educational goals. Faculty Advisors guide you in your field of study and help you prepare for a career or transfer to a four-year program. Your advising team stays with you through to graduation. To learn more about us and our services and schedule an advising appointment, visit our website at <u>www.olympic.edu/advising</u>

#### **OLYMPIC COLLEGE'S HAZING PREVENTION POLICY**

#### Hazing is prohibited within the OC community, on and off campus.

Sam Martinez, a first-year student at Washington State University, died of alcohol poisoning while pledging a fraternity in Fall 2019. In 2022, the State of Washington passed "Sam's Law" (HB 1751), which requires colleges and universities to provide hazing awareness and prevention education. As part of "Sam's Law," Olympic College students and employees need to complete online hazing prevention training. The College must also prepare a quarterly hazing report and maintain a Hazing Prevention Committee.

#### What is Hazing?

Hazing is any conduct committed as part of a **person's recruitment, initiation, pledging, admission into, or affiliation** with a **student organization, athletic team, or living group** (collectively "student groups") or any pastime or amusement engaged in with respect to such a student group that causes, or is likely to cause, **bodily danger or physical harm, or serious psychological or emotional harm,** to any student or other person attending Olympic College, including causing, directing, coercing, or forcing a person to consume any food, liquid, alcohol, drug, or other substance which subjects the person to risk of such harm, **regardless of the person's willingness to participate**.

"Hazing" **does not include** customary athletic events or other similar contests or competitions. This prohibition applies to conduct that may occur both **on and off campus**. In compliance with 2SHB 1751, "Sam's Law," (2022), the College will implement procedures and programs, including offering students and employees hazing **prevention training and programming**, implementation of a **mandatory reporting procedure**, creation of a hazing **prevention committee**, and publication of a **hazing report**.

#### NOTES

# **Course Planning Worksheet**

#### Use this worksheet to create a wish list of classes you would like to take next quarter

Name

#### ctcLink ID Number

#### What is your intended Program/Major?

Examples: Undecided, Biology, Business, Computer Science, Education, Engineering, Psychology, Welding, etc.

#### All Students:

- Students without prior college experience should enroll in COLL 110 college Success (2 credits) and GEN-S 97 (0 credits)
- If you have received your math and/or English placement, choose either a math or English class (or both if you feel comfortable doing so) My math placement:

#### Students in the Associate of Arts – Direct Transfer Degree (AA-DTA):

- 1. Use the AA DTA worksheet or College Catalog to browse "Courses Meeting Graduation Requirements in Associate Degrees."
- 2. Think about your favorite subjects what excites you the most?!
- 3. Use the online College Catalog to read course descriptions of classes in those subjects.
- 4. Click the "Browse Classes" link at the top of the OC website for the current class schedule

#### Students in Business, Associate of Science, Nursing, and Professional/ Technical Degrees or Certificates:

- 1. Find your program in the online Olympic College Catalog and identify the classes that are required for your degree.
- 2. Use the College Catalog to read course descriptions of required classes.
- 3. Write a wish list of 3-4 required classes in the table below.
- 4. Click the "Browse Classes" link at the top of the OC website for the current class schedule

#### **NEXT STEP:**

Make an appointment with a Success Coach to create an Academic Plan and chose your classes for next quarter. Fill out an appointment request form here:

olympic.edu/advising



Course/Subject	Class Number (# in parentheses)	Credits	Location	Days/Times
COLL 110 College Success		2		
GEN-S 97 Orientation to Canvas (Free!)		0		
English				
Math				